
### WE BUILD TRANSLATION




# Advanced Platform Technology Center

A VA Research Center of Excellence







## **PROJECT OVERVIEW**

## **Neural Interfaces for Prosthetic Sensory Feedback**

Amputation is one of the most significant non-fatal co-morbidities of combat. Upper extremity amputation is particularly devastating. Upper limb loss also affects a significant percentage of the civilian population. The loss of either one or both arms results in functional deficits and decreased independence.

We are developing a system that provides sensory feedback for the hand via a direct interface to the residual peripheral nerve. Sensors on a prosthetic hand control stimulation to electrodes around the nerves in the remaining portion of the amputated limb, which cause the nerves to transmit impulses to the brain. These are interpreted by users as tactile perceptions on their missing hands directly related to touch on the prosthesis.

Natural sensation has been achieved in the first study subjects who described the sensation as being equivalent to feeling a pulse with their index fingers.



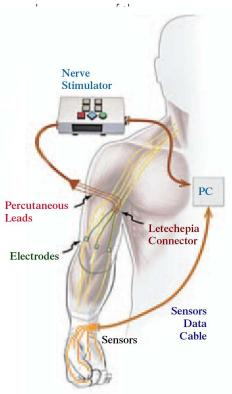


Sensory feedback incl prosthetic hand imme the system on and imp to grasp, hold and mc objects without lookir at them. Furthermore advanced stimulation techniques are reduci or eliminating the abnormal tingling sensation commonly reported with electric stimulation. The devices have now been in place for more than a year and may be a viable option for long term restoration of somatosensory

# APT Center Contributions:

function.

- Thin film, high-density peripheral nerve cuff
- Sensor system hardware and software
- Design controls and documentation within a quality system to facilitate future commercialization
- Regulatory affairs expertise for interactions with US FDA



### **Project Funding History:**

US Department of Veterans Affairs, Career Development Award-1 B7932M, July 2012 – June 2014 US Department of Veterans Affairs, Merit Review A6156R, July 2009 – June 2012 National Institutes of Health, R21 NSO58705, June 2007 – May 2011 National Institutes of Health, 2R01 EB00189, September 2003 – June 2011

#### **Selected Publications:**

"Probabilistic modeling of selective stimulation of the human sciatic nerve with a flat interface nerve electrode," M. Schiefer, D. Tyler, R Triolo, *J Comput Neurosci*, Epub33(1), 179-190, 2012.

"Selective Stimulation of the Human Femoral Nerve with a Flat Interface Nerve Electrode," M. Schiefer, K. Polasek, R. Triolo, G. Pinault, D. Tyler, *J Neural Eng*, 7(2), 2010.

"Stimulation Stability and Selectivity of Chronically Implanted Multicontact Nerve Cuff Electrodes in the Human Upper Extremity," K. Polasek,, H. Hoyen, M. Keith, D. Tyler, IEEE Trans Neural Sys Rehab Eng, 17(5), 2009.

"Intraoperative Evaluation of the Spiral Nerve Cuff Electrode on the Femoral Nerve Trunk," K. Polasek, M. Schiefer, R. Triolo, G. Pinnault, D. Tyler, *J Neural Eng*, 2009:610-3.

"Chronic stability and selectivity of four-contact spiral nerve-cuff electrodes in stimulating the human femoral nerve," L. Fisher, J. Anderson, D. Tyler, R. Triolo, *J Neural Eng*, 6, 2009.

The APT CENTER is a Department of Veterans Affairs Rehabilitation R&D Center of Excellence that creates novel, cross-cutting technologies for the diagnosis, treatment or study of high priority clinical conditions within a structured framework that facilitates regulatory compliance, dissemination within the rehabilitation community and commercialization by outside

manufacturers. Center projects focus on the following: prosthetics and orthotics, health maintenance, neural interface and enabling technologies. The Center has over 30 investigators, engineering and clinical staff, and support services including regulatory affairs, quality systems, project management and grants administration.



**Louis Stokes Cleveland Veterans Affairs Medical Center** Main Telephone Number: 216.707.6421





